





High Performance Vertical Machining Center

CVM Series



Service Support

9377566555

Single point contact for service matter.

Sales Support

9662044983

We have wide range of imported and Indian products.



COSMOS IMPEX INDIA PVT. LTD.

Cosmos House, 85/2 Atladra, Padra Road, Vadodara 390 012 (Guj.), India.

Tel: +91-265-3927000 Fax: +91-265-3927001

E-mail: sales@cosmos.in(sales)

Your Partner in Progress...













WITH THE UNITY DESIGN OF THE CVM AND A PASSIONATE TEAM WE HARNESSED THE JAPANESE TECHNOLOGY FOR AXIS MOTORS AND DRIVES TO UNLEASH THE MOST VERSATILE MACHINING CENTER RANGE.



About the CVM Series,


Harness the Power of our Versatile CVM's Series machining center built by passionate engineers, configured by leading technical teams and sold by The Cosmos Family. We left no stone unturned to bring you a machine which only could be imported. We are humbled by peaking customer satisfaction which is what Cosmos stands for.

We assure you and all our customers that Cosmos will continue to bring forth only cutting edge products with class leading performance such that you will not have to look any further.

Sincerely,

Team Cosmos.





Structure


High Quality FG260 Grade Cast Iron for all Stuctural Elements


Fine grain structural composition provides excellent toughness and vibration absorbing characteristic to the machine.

Wide A-Shaped Column

Extra wide base of column

This delivers enhanced stability and efficient cutting force absorption without deflection, resulting in better cutting dynamics.

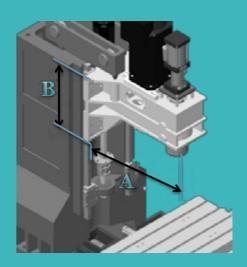




Golden Triangular Frame Design

Ensure maximum bed width for superior kinematics

This designs lowers the center of gravity thus improving the stability during cutting resulting in chatter free surface finish and increased tool life.



Extended Headstock Guides

Extended A:B ratio ensures

You can put bigger component on the machine table.

It also improves the headstock rigidity during fast high feed cutting



Automatic Tool Changer 24 Tool Arm Type ATC

CVM series is equipped with high precision cam driven automatic tool changer for bi-directional quick tool selection.



Cartridge Type Spindle

High Quality Imported Spindle

CVM spindles are built to stringent international standars by reputed manufacturers. They feature strong clamping force and fine balance for high speed and accuracy with minimum runout



Need For Unity Structure

During High Speed Machining, due to high acceleration and decceration the ballscrew support bearing encounter large amount of physical and thermal stress.

Frequent rapid movements during machining of production components results in large amount of jerks. During cutter engagement, interupted cuts casting deformities, improper material the machine gets overlanded and higher impacts occur. The unity structure handles these conditions efficiently.

Advantage of this Unity Structure?

01

Strengthens the structure by acting as a ribbing element.

02

Longer machine life because of better alignment of ballscrew and servo motor

03


By eliminating joints and independent mountings we created Smooth flow path for all the vibrations and stresses to flow from the transmission to the larger base casting without interruption.



What is Unity Structure?


Unity Strucutre symbolises the United Elements of the machine. Everytime your table, saddle, headstock moves the ballscrew and nut get loaded and the load on them is transferred to the Bearing Housing, Nut housing, Axis Bearings

To Ensure excellent Kinematics and ensure the machine absorbs all the loads effectively we integrated the these elements into our casting.













before entering assembly line
Laser Calibration and Ballbar

Inspection of all Components

Tuning before disptach

Positioning Accuracy = 0.010mm Repeatability = +- 0.003mm



VDI3441 GERMAN STANDARD

JIS6338 JAPANESE STANDARD

Cosmos strictily adheres to both Japanese and German Quality standards to assure the best in class performance and output

Our strict manufacturing process ensures positioning accuracy below 10 micron and repeatability within +/- 3 micron.



Laser Calibration

100 % Laser calibration of all machines

We use State-of-the-art equipment for used by leading world manufacturers We assure you repeatablility with accuracy.



Ballbar Calibration

100 % Ballbar calibration of all machines

We ensure servo motors are perfectly tuned for perfect simultaneous movement Resulting in Circularity of below 10 Micron



Quality Assurance

With complete records

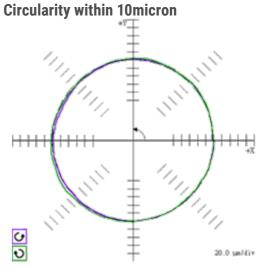
Right from Casting stage, guaranting perfection at every stage of the assembly

Quality Assurance

In process inspection guarantees every casting meets our stringent quality standards.

All Machines are fully inspected before dispatch to match of stringent quality standards.

Ball Bar & Laser calibration assures that every machine is perfectly tuned for performance.









C3 Class Ballscrew

speed motion.

All axes use high precision , hardened and ground ballscrews to ensure consistent accuracy over the life of the machine. Directly drive coupling en-

sures transmission and high

LM Guideways System

Precision class Recirculating LM Guideways are used for quicker response and to ensure excellent positioning accuracy.

Preloaded LM Guideways are employed on all axes, to take care of rigidity & long life.

User Friendly Features (STANDARD)



High Accuracy Servo

All axes are equipped with high performance Low Inertia servo motors and drives. Carefully configured to give you superior motion control and stiffness during high feed cutting.



360 · Machine Layout

Backside of the machine is completely enclosed, giving you the freedom to place your machine anywhere in your workshop. Giving your floor and machine a clean look



Coolant & Air Gun

All machines are equipped with coolant and air gun, to ensure chip free machining area. To ensure no spillage nozzles have special holders.



Portable MPG Unit

CVM is equipped with magnetic portable MPG/Hand-wheel, so operator can stick it anywhere when setting up the machine.

Performance Boosters (OPTIONAL





Automatic measuring solutions

Range of tool and workpiece probes are available from Renishaw

- Touch Probe for Tool Setting (without Cable)
- Automatic workpiece probes
- Laser tool probes
- · Seperate measuring station





Selection of Rotary table - 4th & 5th Axis Solutions

Reliable solution for demanding application

- Table size 200 upto 320
- Worm gear / worm wheel solutions for high torque
- Production system, cradle arrangment also available
- Torque motor and roller-cam solutions for higher speeds

Fixtures & Tooled Up Solutions



Machine Monitoring IIoT

Cosmos - Digifac - Industry 4.0

16 hr/day

Factory running 2 shifts

10% Improvement

10% of 16hr = 1.6hr/machine/

1.6hr x 400rs/hr in 25 Days gets you 16000 Rs/month/ machine in 1 year

400 Rs/hr

Average hourly rate realization

1.6 hr/day Saving

on 1 Machine

10 Machines 19.2lakh

30 Machines **57.6lakh**

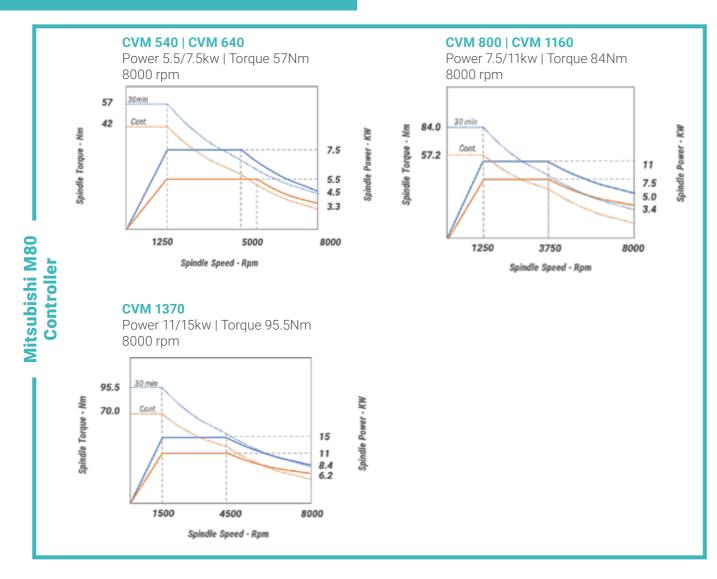
10% Increase in machine utilisation is possible by Monitoring

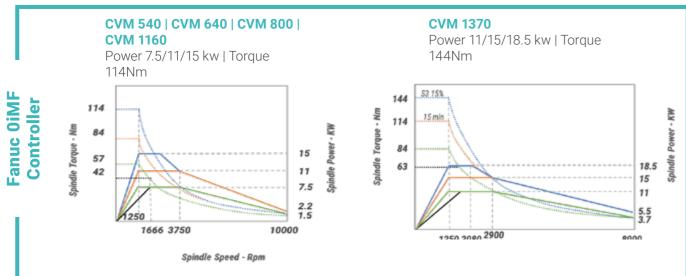
- Improved manufacturing efficiency
- 2. Reduced production wastage
- 3. Real-time shop floor visibility
- Automatic data collection and analytics
- Increased overall equipment efficiency
- 6. Shop-floor alerts and notifications



Your Partner in Progress...

Torque Power Diagram





COSMOS custom HMI





COSMOS brings to you the latest ×≡N≡×
Human Machine Interface. Loaded with wide range of functionalities, ×≡N≡× brings higher degree of control into your hands.

User Features

- · All in one Dash Board
- Smart Tool Manager with easy tool setting
- Tool load & life monitoring with Intelligent tool data management
- Cutting Load Visualizer
- · Intelligence Maintenance Reminder
- · Easy Diagnosis.
- · Smart Cutting Condition Selector
- Mini OEETracker
- Power-Torque Calculator
- Downtime analysis

Controller Features

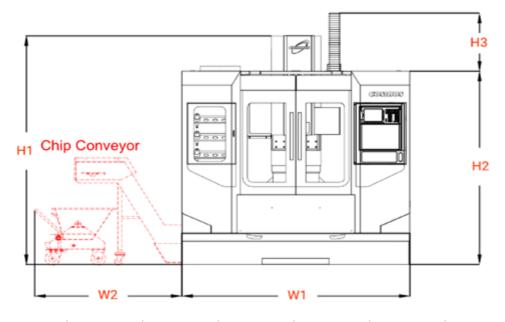
- · Mitsubishi M80
- 10.4" Colour Display
- Capacitive Multi Touch Display
- Intuitive Built in Functions
- Easy user screens designed for ease of operation
- Can be used with & without Touch Screen



www.cosmos.in

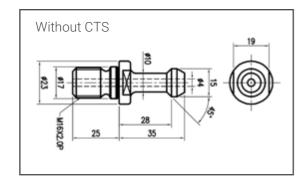
Layout & Dimension

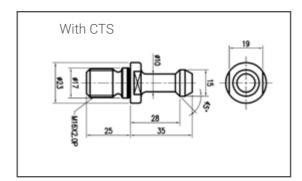
Machine Layout



	W1	W2	H1	H2	Н3	DEPTH
CVM 540	1865	-	2402	1827	650	2307
CVM 640	2150	1410	2560	2020	770	2045
CVM 800	2424	1410	2645	2092	661	2197
CVM 1160	2890	1410	2940	2250	750	2245
CVM 1370	3497	1410	2685	2347	769	2580

Pull Stud Drawing





Your Partner in Progress...

SPECIFICATIONS	UNIT	CVM-540	CVM-640	CVM-800	CVM-1160	CVM-1370
X - AXIS TRAVEL	mm	550	650	800	1100	1300
Y - AXIS TRAVEL	mm	400	450	500	650	700
Z - AXIS TRAVEL	mm	450	500	500	600	700
SPINDLE NOSE TO TABLE SURFACE	mm	100-550	100-600	100-600	150-750	150-850
SPINDLE CENTER TO COLUMN SURFACE	mm	445	500	520	650	740
TABLE DIMENSION	mm	750 x 430	800 x 450	1000 x 500	1250 x 550	1450 x 650
MAXIMUM LOAD	Kg	200	400	600	1000	1500
TABLE T-SLOT	mm	14 x 3 x 100	18 x 4 x 100	18 x 5 x 100	18 x 5 x 100	18 x 5 x 125
SPINDLE SPEED	rpm	8000	8000	8000	8000	8000
SPINDLE POWER MITSUBISHI (Cont / Int)	KW	5.5 / 7.5	5.5 / 7.5	7.5 / 11	7.5 / 11	11 / 15
SPINDLE POWER FANUC (Cont / Int)	KW	7.5 / 11	7.5 / 11	7.5 / 11	7.5 / 11	11 / 15
SPINDLE POWER SIEMENS (Cont / Int)	KW	7 / 15	9 / 22	9 / 22	9 / 22	11 / 22
TAPER		BT 40				
RAPID RATE	m/min	48	36	36	30	24
CUTTING FEED RATE	m/min	10	10	10	10	10
ATC TYPE		ARM TYPE				
NO OF TOOLS		24	24	24	24	24
MAXIMUM TOOL LENGTH	mm	250	250	250	250	250
MAXIMUM TOOL WEIGHT	KG	8	8	8	8	8
TOOL DIAMETER (with adjacent tool)	mm	Ø80	Ø80	Ø80	Ø80	Ø80
TOOL DIAMETER (without adjacent tool)	mm	Ø130	Ø130	Ø130	Ø130	Ø130
TOOL CHARGING TIME (tool to tool)	sec	2.5	2.5	2.5	2.5	2.5
POSITIONING ACCURACY	mm	0.01	0.01	0.01	0.01	0.01
REPEATABLILITY	mm	± 0.003	± 0.003	± 0.003	± 0.003	± 0.003
FLOOR SPACE	WxD	1860 x 2300	2150 x 2050	2450 x 2150	2850 x 2360	3500 x 2580
NET WEIGHT (with ATC)	KG	3400	4500	4800	6100	8500
POWER CAPACITY	KVA	20	20	25	25	30

Standard Features

- Fanuc 0iMF, Mitsubishi M80, Siemens 828D Controller (any one)
- Ethernet for program transfer
- 24 Tool Arm Type Tool Changer
- Belt drive spindle
- Z-axis servo brake
- LM Guideways on all axes
- Full splash guard
- Rigid tapping
- Portable MPG
- Heat Exchanger for Electrical panel
- Air and Coolant gun
- Automatic lubrication system
- Coolant system

Oil coolant seperat

- Chip Tray
- Operation lamp
- Work lamp
- Leveling pad
- Maintenance kit
- Operation and maintenance manual

Optional Features

10000 rpm spindle Spindle oil cooler

Chip conveyor

Chip flushing

Air conditioning for electrical panel

Coolant thru spindle

Productivity Boosters

